Residence Hall Room Styles See these layouts online at www.housing.utah.edu.



Benchmark Plaza 2-Bedroom Apartment



Renderings are an artist's conception and are intended only as a general reference. Features, materials, finishes and layout of subject unit may be different than shown. 3DPlans.com

Benchmark Plaza 3-Bedroom Apartment



Renderings are an artist's conception and are intended only as a general reference. Features, materials, finishes and layout of subject unit may be different than shown. 3DPlans.com

Benchmark Plaza 4-Bedroom Apartment



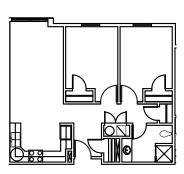
Renderings are an artist's conception and are intended only as a general reference. Features, materials, finishes and layout of subject unit may be different than shown. 3DPlans.com

Apartment Styles

See these layouts online at www.housing.utah.edu.

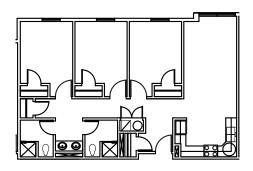


Benchmark Plaza



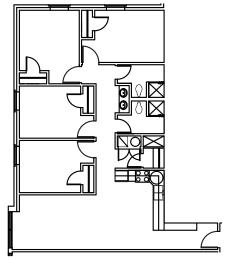
2-Bedroom Apartment

Bedroom: 10' x 11' Approximate square footage: 850 sq. ft.



3-Bedroom Apartment

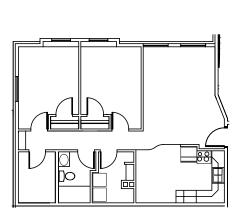
Bedroom: 10' x 11' Approximate square footage: 1000 sq. ft.



4-Bedroom Apartment

Bedroom: 10' x 11' Approximate square footage: 1200 sq. ft.

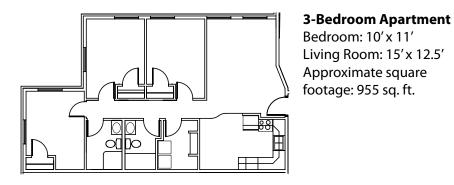
Shoreline Ridge



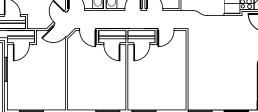
2-Bedroom Apartment

Bedroom: 10'x 11' Living Room: 15'x 12.5' Approximate square footage:

825 sq. ft.



Livi



4-Bedroom Apartment

Bedroom: 10' x 11' Living Room: 15' x 12.5' Approximate square footage: 1100 sq. ft.

^{*} These floor plans are approximate only and may not reflect actual configurations.